

Diaphragm Switch


D1S, D2S, D1H, D2H Series

Features

- Stripped and housed versions available
- ► High accuracy
- ▶ Ideal for pressure or vacuum
- Easy setpoint adjustment
- ► NEMA 4 (Housed Models)

Applications

- Pump & compressor monitoring
- Engine monitoring
- Machine tools
- Hydraulic power units
- Medical equipment
- Waste management
- Food & beverage
- Factory automation
- Metal working



General Specifications*

Accuracy:	± 0.5% of the adjustable range				
Switch: Type: Rating:	Single pole double throw (SPDT) Snap Action; single or dual circuit 10 amps @ 125/250 VAC; 3 amps @ 480 VAC (Class A or H limit switch). Consult sales drawing for ratings of optional limit switches.				
Wetted Parts: Process Fitting: Diaphragm:	304 stainless steel 17-7 PH stainless steel				
Enclosure:	Anodized aluminum (housed models)				
Electrical Connection:	Free leads approximately 18" long, #16 AWG and 1/2" NPT conduit connection for housed models				
Enclosure Ratings:	Housed Models: NEMA 4 Stripped Models: NEMA 1				
Pressure Connection:	1/4" NPT Female				
Approvals: UL (optional):	Stripped (D1S and D2S) models may be ordered as UL Recognized components (UR) on request. Housed (D1H and D2H) models may be ordered as UL Listed on request (UL File No. E42816).				

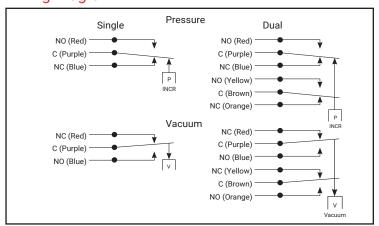
^{*} See product configurator for additional options.

Wiring Code

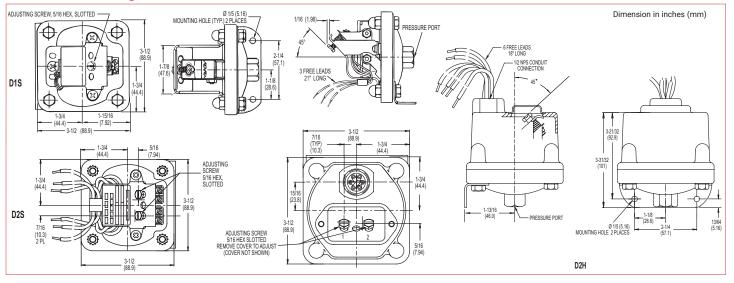
Lead	Circu	ıit #1	Circu	ıit #2
	Pressure	Vacuum	Pressure	Vacuum
Normally Closed	Blue	Red	Orange	Yellow
Common	Purple	Purple	Brown	Brown

•	
Approvals (cont.): CSA (optional):	All models may be ordered as CSA listed under Class 3231 02, File LR22355 on request.
PED (European):	Compliant to PED 97/23/EC
Temperature Range: Operating:	-40° to +165°F (-40° to +74°C)
Storage:	-65° to +200°F (-54° to +93°C)
Adjustment Instructions: Pressure:	Turn adjustment screw counterclockwise to raise actuation point.
Vacuum:	Turn adjustment screw clockwise to increase setpoint (higher vacuum).
Options:	- NEMA 4X enclosure (housed models only) - Cleaned for oxygen service - Factory pre-set
Shipping Weight:	Stripped Versions: 1.5 lbs. approximate Housed Versions: 1.75 lbs. approximate

Wiring Diagram



Technical Drawing



Product Configurator

Hermetically sealed limit switch option - Class I,
Division II (requires AA, CC, GH or HH limit switch; not
available on vacuum models; no agency approval on
D1S and D2S models)

E

Base Configuration

Н

D1H	Single setpoint housed version
D1S	Single setpoint stripped version
D2H	Dual setpoint housed version
D2S	Dual setpoint stripped version

Limit Switch¹

- -A⁴ 10 amps @ 125/250 VAC; 3 amps @ 480 VAC; (standard for pressure range 3SS, 80SS or 150SS)
- -H 10 amps @ 125/250 VAC; 3 amps @ 480 VAC; (standard for pressure range 2SS or 18SS)
 - 10 amps @ 125/250 VAC; 3 amps @ 480 VAC; 0.5 amps @ 125 VDC; 0.25 amps @ 250 VDC (not UL approved)
- -GH 1 Amp @ 125 VAC; 1 Amp @ 24 VDC with gold contacts (not UL approved)
- -CC Hermetically sealed; 10 amps @ 125/250 VAC (not available on 2SS or vacuum models)
- -HH Hermetically sealed; 5 amps @ 125/250 VAC (not available on 2SS or vacuum models)

NOTES:

-M

- ¹ Consult Supplemental Guide for specific deadband values
- $^{\rm 2}$ Deadband values indicated when used with the "standard" limit switch
- ³ Not available with hermetically sealed limit switches (no CSA)
- ⁴ A limit switch not available with UL/CSA

Example		D1	Н	-A	80SS	-CS	

* Highlighted options represent those most frequently used Select these common options for improved availability. (5/2

Options

-FX	NEIVIA 4X enclosure				
-Z1	Oxygen cleaned				
-U	UL Approved (Industrial Control)				
-CS	CSA Approved Model				
-Wxxx	Extra wire length (XXX = inches)				
-Sxxx	Factory pre-set (consult factory)				

Pressure Connection

Blank

Std 1/4" NPT female pressure connection

Adjustable Range

		Adjustable Rang	ge (PRESSURE)	Approx. Deadband ²	Proof				
	Decreasing - psi (bar)		Increasing - psi (bar)		(Actuation Value)	Pressure			
	Min	Max	Min	Max	psi (bar)	psi (bar)			
2SS ³	0.018 (.0)	1.65 (.1)	0.068 (.0)	1.7 (.1)	.0205 (.00)	3 (.2)			
388	.03 (.00)	2.85 (.2)	.18 (.02)	3 (.2)	.0715 (.001)	10 (.7)			
18SS	.4 (.03)	17.74 (1.2)	.66 (.05)	18 (1.2)	.1226 (.0102)	60 (4.1)			
80SS	.5 (.03)	76.6 (5.3)	3.9 (.3)	80 (5.5)	1.6 - 3.4 (.12)	160 (10.9)			
150SS	1.5 (.1)	144 (9.9)	7.5 (.5)	150 (10.3)	2.3 - 6 (.24)	300 (20.4)			

		Adjustable Ran	Approx. Deadband ²	Proof		
	Decreasir	ng - In. Hg	Increasing - In. Hg		(Actuation Value)	Pressure
	Min	Max	Min	Max	In. Hg	In. Hg
3SS	0.06	5.72	0.34	6	.1428	20